Protocol

Island Study Linking Aging and Neurodegenerative Disease (ISLAND) Targeting Dementia Risk Reduction: Protocol for a Prospective Web-Based Cohort Study

Larissa Bartlett, PhD; Kathleen Doherty, PhD; Maree Farrow, PhD; Sarang Kim, PhD; Edward Hill, PhD; Anna King, PhD; Jane Alty, MD; Claire Eccleston, PhD; Alex Kitsos, MSc; Aidan Bindoff, BSc (Hons); James C Vickers, PhD

Wicking Dementia Research and Education Centre, University of Tasmania, Hobart, Australia

Corresponding Author:

Larissa Bartlett, PhD Wicking Dementia Research and Education Centre University of Tasmania Medical Sciences Precinct 17 Liverpool Street Hobart, 7000 Australia Phone: 1800 982 600 Email: <u>larissa.bartlett@utas.edu.au</u>

Abstract

Background: Up to 40% of incident dementia is considered attributable to behavioral and lifestyle factors. Given the current lack of medical treatments and the projected increase in dementia prevalence, a focus on prevention through risk reduction is needed.

Objective: We aim to increase dementia risk knowledge and promote changes in dementia risk behaviors at individual and population levels.

Methods: The Island Study Linking Aging and Neurodegenerative Disease (ISLAND) is a long-term prospective, web-based cohort study with nested interventions that will be conducted over a 10-year period. Target participants (n=10,000) reside in Tasmania and are aged 50 years or over. Survey data on knowledge, attitudes, and behaviors related to modifiable dementia risk factors will be collected annually. After each survey wave, participants will be provided with a personalized dementia risk profile containing guidelines for reducing risk across 9 behavioral and lifestyle domains and with opportunities to engage in educational and behavioral interventions targeting risk reduction. Survey data will be modeled longitudinally with intervention engagement indices, cognitive function indices, and blood-based biomarkers, to measure change in risk over time.

Results: In the initial 12 months (October 2019 to October 2020), 6410 participants have provided baseline data. The study is ongoing.

Conclusions: Recruitment targets are feasible and efforts are ongoing to achieve a representative sample. Findings will inform future public health dementia risk reduction initiatives by showing whether, when, and how dementia risk can be lowered through educational and behavioral interventions, delivered in an uncontrolled real-world context.

International Registered Report Identifier (IRRID): DERR1-10.2196/34688

(JMIR Res Protoc 2022;11(3):e34688) doi: 10.2196/34688

KEYWORDS

RenderX

public health; online; prospective research cohort; dementia; aging; older adult; neurodegenerative; modifiable risk factors; risk reduction; prevention; lifestyle and behaviors; lifestyle; behavior change; intervention; risk; cognition; blood-based dementia biomarkers; research translation

Introduction

Dementia is one of the most prevalent and burdensome conditions that impact the community, and projections suggest that 152 million people will be affected worldwide by 2050 [1]. In the absence of medical treatments that halt or slow disease progression, dementia risk reduction has been identified as a priority for public health research and policy development [2-6].

Recent estimates suggest that between 40% and 48% of dementia could be prevented or delayed through dementia risk reduction interventions [3,7]. Modifiable dementia risk factors include diabetes, hypertension, high cholesterol, obesity, hearing loss, physical inactivity, smoking, excessive alcohol consumption, low educational attainment, lack of cognitive stimulation, social isolation, brain injury, pollution exposure, stress, and depression [7,8]. The population attributable fraction of risk (which combines the relative risk with prevalence) for independent risk factors ranges from 1% (obesity, diabetes) to 8% (hearing loss) [7]. Behavioral and lifestyle factors can co-occur and the interplay between multiple risk factors is not yet well understood [9,10]. Models with Australian data that account for nonindependence suggest that reducing the rate of each risk factor by 20% could reduce the prevalence of dementia by up to 30% by 2050 [3].

The effects of behavioral interventions for reducing dementia risk-a group-based intervention targeting diet and exercise, with cognitive training and vascular risk factor management [11]; dietary advice [12,13]; changes in physical activity [14,15]; cognitive training [16,17]; undertaking formal education in later life [18]; and a multicomponent program targeting cognitive activity, exercise, diet, sleep, and depression management [19]—are actively being investigated. These trials [11-19] have a necessary focus on internal validity and are subject to time constraints; therefore, they largely target at-risk older individuals to maximize the chance of observing change in dementia-related outcomes within the study period. Although trial results can provide evidence of cause and effect, external validity (including the extent to which findings can be replicated in real-world settings and generalized to public health or long-term benefit) needs to be verified [11].

There has also been a concerted effort in dementia research focused on understanding the biological and functional changes that precede clinical symptoms of neurodegeneration. Promising new molecular markers that support the potential for individual dementia risk profiling have been identified [9,20]. For example, apolipoprotein epsilon-E and polygenic risk can now be identified within families, and blood-based biomarkers (eg, beta-amyloid, phosphorylated tau, and neurofilament light) can indicate neuropathology and neurodegeneration up to 20 years before functional symptoms occur [21,22]. Similarly, new web-based tools are emerging that use computer-based audiovisual techniques and artificial intelligence to remotely measure cognitive, visual, speech, and motor functions [23]. Subtle changes in thinking and memory and in lexicosyntactic and motor domains are understood to be associated with early-stage dementia [24-26]. Using these emerging techniques,

it is possible to detect and track preclinical signals of neuropathology.

Life-course modeling suggests that the future incidence of dementia could be reduced by modifying dementia risk-related behaviors in midlife [7,27], and it is now important to test these models in real-world contexts. Long-term large-sample prospective cohort studies present a viable approach for tracking changes in dementia risk factors over time at the individual and population level [2,5,28]. Linking biological and functional markers of dementia pathology with information about dementia risk behaviors and demographic data provides the opportunity for detailed cohort characterization and enables precision in selecting and targeting risk reduction interventions [9]. It is then feasible to investigate patterns of change in relation to intervention engagement for symptomatic, high-risk, and asymptomatic participants. A large prospective research cohort can thus provide a framework for investigating the modification potential of individual and population-level dementia risk profiles in relation to intervention exposures and can help determine the conditions in which public health dementia risk reduction interventions could be most beneficial [29,30].

Tasmania has a population of 0.5 million that has an aging profile and higher incidences of many dementia risk factors than the rest of Australia. Furthermore, while there is a public appetite for dementia prevention, only 30% of Australians reportedly recognize that dementia risk is modifiable [31,32]. Emerging evidence indicates help-seeking older adults find that knowing their own risk profile information improves their understanding of how they can reduce their risk of developing dementia [33]. This is encouraging and offers support for providing personalized feedback to help increase the personal resonance of risk reduction messages and to stimulate health behavior change [34,35]. This knowledge, understanding that it is possible to change one's health status, having access to the opportunity and support required to take action, and being motivated to do so are all considered to be important contributing factors for achieving effective health-related behavior change [36,37].

The primary hypothesis for this study is that increasing knowledge and motivations related to modifiable dementia risk, and engaging in behavioral and lifestyle-related risk reduction activities, will be protective over time against declining cognition and neurobiological markers of dementia, at the individual level and the population level. There are 3 key aims: (1) characterize dementia risk knowledge and behaviors, current and historical health status, cognition, and dementia-related biomarkers; (2) deliver health-related community-based and educational dementia risk reduction interventions; and (3) determine the real-world conditions in which dementia risk reduction intervention research, policy, and practice.

Methods

Overview

The Island Study Linking Aging and Neurodegenerative Disease (ISLAND) is a large-sample prospective public health cohort

XSL•FO

study with nested interventions. Targeting dementia risk-related behaviors and modifiable dementia risk factors, ISLAND is being conducted in Tasmania, Australia.

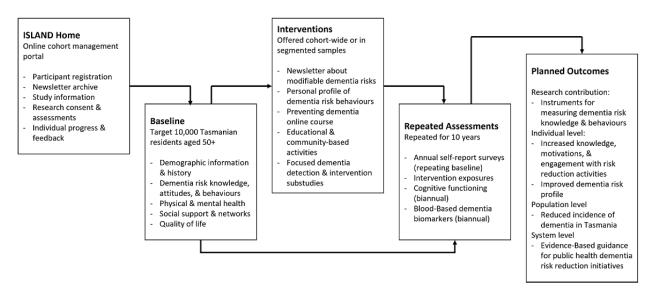
Ethics

The study has been approved by University of Tasmania's Health and Medical Human Research Ethics Committee (HREC H001864) and will be conducted in accordance with the National Health and Medical Research Council's National Statement on Ethical Conduct in Human Research [38]. Potential participants will be given up-to-date information and asked to provide consent to the research conditions at baseline; enrolled participants will be provided updated study materials and asked to reconsent at all subsequent assessment waves.

Study Design

This study will be conducted over a period of 10 years (2019 to 2029), with repeated measurements and a range of risk reduction interventions (Figure 1). We anticipate that this timeframe will be sufficient for changes in cognitive and biological markers to occur. Participants are considered active agents who are provided the opportunity to engage in managing their own dementia risk based on their knowledge, personal motivations, and circumstances, and to encourage dementia risk reduction in their communities. Longitudinal patterns of knowledge about modifiable dementia risks, motivations to engage with risk-reduction interventions, and changes in dementia risk behaviors, cognitive function, and blood-based biomarkers will be investigated. Data will be modeled to test whether, when, and how dementia risk reduction interventions are likely to reduce future dementia incidence in the long term.

Figure 1. Study design and planned outcomes. ISLAND: Island Study Linking Aging and Neurodegenerative Disease.



The study will primarily be web-based to maximize access for Tasmanian residents regardless of their location. A dedicated, secure web-based environment has been designed to manage participant engagement and to remotely administer questionnaires and cognitive assessments. In-person attendance is only required for blood sample collection, which will take place in community-based clinics.

Measures

Participants' knowledge of and motivations to change behaviors related to dementia risk will be collected annually with surveys, in conjunction with current behaviors and engagement indices (Table 1). The Checklist for Reporting the Results of Internet e-Surveys [39] is available in Multimedia Appendix 1. Data from the Knowledge of Dementia Risk Reduction instrument, the Motivations to Change Lifestyle and Health Behaviours for Dementia Risk Reduction scale [40], and dementia risk profile will be used to support behavior change modeling [41]. A portion of the cohort will also complete the New General Self-Efficacy scale [42], the All Aspects of Health Literacy Scale [43], and the Perceived Stress Scale [44]. The Cambridge Neuropsychological Test Automated Battery [45,46] will be used to measure changes in thinking and memory, and Talk2Me [23], an automated linguistic data collection instrument, will be used to detect lexicosyntactic indicators of cognitive function. Motor-cognition will be measured using a screening instrument for preclinical Alzheimer disease (TAS Test) [47] that applies computer vision to capture the speed and rhythm of hand movements, which are understood to decline with the onset of dementia pathology [26]. The Cambridge Neuropsychological Test Automated Battery, Talk2Me, and TAS Test instruments are designed for web-based administration, allowing a wider reach than that which could be achieved with in-person assessment. Multisource cognitive data provide the opportunity to understand performance changes in multiple domains and can be used to triangulate, and cross-validate changes observed in other data. Data on nonmodifiable risk factors, such as age, sex, and genetics (from blood samples), and procedural factors on intervention implementation, engagement, and outcomes will also collected [29,30].

Table 1. Measurement instruments.

Instrument or assessment	Outcome	
Background and Health Survey	Detailed demographic, health, and lifestyle characteristics	
Intervention engagement	System reports of course enrolment and progression and newsletter engagement; self-report in tervention and community activity engagement data	
Knowledge of Dementia Risk Reduction Survey	Knowledge of dementia risk; recall and recognition of modifiable and nonmodifiable dementia risk factors	
Motivation to Change Lifestyle and Health Be- haviours for Dementia Risk Reduction Scale [40]	Beliefs and attitudes toward lifestyle and behavioral changes for dementia risk reduction	
All Aspects of Health Literacy Scale ^a [43]	Functional, communicative, and critical health literacy	
New General Self-Efficacy Scale ^a [42]	Perceived ability to achieve a range of different types of task.	
Dementia Risk Profile	Behaviors affecting dementia risk factors: diagnosis, regular checks and management of car- diometabolic health; BMI; physical and cognitive activity; diet, alcohol consumption, and smoking	
Hospital Anxiety and Depression Scale [48]	Symptom severity for 2 dimensions (anxiety and depression); pooled score indicates psycholog- ical distress	
Perceived Stress Scale ^a [44]	Extent to which daily life is perceived as stressful	
Lubben Social Network Scale [49]	Extent of social networks; 3 dimensions (family, neighbors and friends)	
Assessment of Quality of Life [50]	Multiattribute utility instrument that generates psychometric and Quality of Life Years scores based on 8 dimensions of health-related quality of life: physical health (independent living, pain, and senses) and psychosocial health (mental health, happiness, coping, relationships, and self-worth)	
Written reflection task [51]	Cognitive performance: idea density, grammar, and sentence construction	
Talk2Me Online [23]	Cognitive performance: image naming, picture description, and audio files providing approxi- mately 2000 lexicosyntactic, acoustic, and semantic features for analysis	
Cambridge Neuropsychological Test Automated Battery Online [45]	Cognitive performance: Paired Associates Learning captures learning and recall of visual infor- mation over successive trials and is sensitive to cognitive decline in early Alzheimer disease and mild cognitive impairment [52] Spatial Working Memory assesses executive function, retention, and manipulation of visuospatial information	
TAS Test [47]	Motor and cognitive performance using keyboard tapping, visuomotor reaction tests, and visu- ospatial working memory tests providing approximately 1000 motor-cognitive features for analysis	
Blood samples	Biomarker levels indicative of dementia pathology (eg, beta-amyloid, phosphorylated tau, and neurofilament light) measured in plasma or serum using enzyme-linked immunoassay, SIMOA, ^b and mass spectrometry	
Genetics	Candidate gene markers related to Alzheimer disease such as apolipoprotein epsilon-E and the brain-derived neurotrophic factor polymorphism measured via blood samples	

^aInstruments only administered to some participants.

^bSIMOA: Single Molecule Array.

The dementia risk profile questionnaire and scoring are based on risk criteria outlined by the World Health Organization [6] and the Australian National University's Alzheimer Risk Index [53]. For cognitive activity, the frequencies of 11 different cognitive and cultural activities are recorded (low risk: 33 or higher; high risk: less than 33). For physical activity, minutes per week of light, moderate, and vigorous activity are recorded, with each minute assigned 3.3 MET, 4 MET, and 8 MET and summed for the total score (low risk: 600 or more; high risk: less than 600). For alcohol consumption, the number of standard drinks per week is recorded (low risk: less than 14 drinks per week, and no more than 2 standard drinks per day; medium risk: 14 or less standard drinks per week and either more than 2 standard drinks per occasion or binge drinking; high risk: more

https://www.researchprotocols.org/2022/3/e34688

RenderX

than 14 standard drinks per week). Risk levels associated with blood pressure management are based on whether hypertension has been diagnosed, check-up frequency, and treatment (low risk: no diagnosis and regular check-ups, or diagnosis under medical management; medium risk: regular check-ups but with either unsure diagnosis or with hypertension and being treated; high risk: hypertension diagnosis and no regular check-ups or medical treatment, or no diagnosis and no regular check-ups). Risk levels for cholesterol management and diabetes management are scored in the same way as hypertension. BMI is calculated as weight divided by height squared (low risk: 18 to 24.9 kg/m²; medium risk: 25 to 29.9 kg/m² or less than 18 kg/m²; high risk: 30 kg/m² or over). Adherence to the Mediterranean-DASH Intervention for Neurodegenerative Delay

diet is calculated using the total score, which ranges from 0 to 14 (low risk: 12 or higher; medium risk: 7.5 to 11.9; high risk: less than 7.5). For smoking, low risk is assigned when no smoking is reported, medium risk is assigned when occasional smoking is reported, and high risk is assigned when participants smoke daily, almost daily, or weekly. In addition to dementia risk profile scores, risk levels for depression are computed using data from the Hospital Anxiety and Depression Scale [48]. Normative cut points are applied to assign risk levels: low (normal, 0 to 7), medium (borderline, 8 to 10) and high risk (11 to 21).

Setting and Participants

Tasmania's population is distributed across urban, rural, and remote settings. A larger percentage of residents (19.4%) are over the age of 65 years (compared to 14.8% nationally), and Tasmania has the highest median age of all Australian states (Tasmania: 42 years; Australia: 37 years) [54]. Relative to the Australian population, Tasmania has high rates of smoking (Tasmania: 16.4%; Australia: 13.8%); obesity (Tasmania: 70.9%; Australia: 67.0%); heart, stroke, or vascular disease (Tasmania: 6.0%, Australia: 4.8%); diabetes (Tasmania: 5.5%, Australia: 4.9%); and poor mental health (Tasmania: 21.7%, Australia: 20.1%). Educational attainment is also low in Tasmania, with 27.5% of the population aged 15 to 75 years having no educational qualification above year 10 (or 16 years of age) compared with the national average of 19.3% [55]. These characteristics mean the Tasmanian population is at higher risk of dementia than the broader Australian population and is ideal for a public health research initiative implementing strategies to achieve dementia risk reduction.

Recruitment and Retention

We aim to recruit 10,000 participants, which is 5% of the Tasmanian population aged 50 or over. This sample offers a meaningful slice of the population for the project's public health objectives. Eligibility criteria are age 50 years or older (based on the likelihood of higher personal health motivations and to provide maximum opportunity for observing longitudinal changes from midlife in behavioral, cognitive, and biological markers [35]), resident of Tasmania, having an email address, and having access to the internet. Invitations to join the study are regularly and widely distributed using web-based, print, and broadcast media; community talks; information booths; social media; flyers; and posters. Potential participants register interest via ISLAND Home, a secure web-based cohort management portal [56]. On their personal ISLAND Home page, participants can monitor their study engagement history and progress, update their contact information, access newsletter archives, and respond to research and intervention invitations. ISLAND project staff liaise with participants by email, through social media, and in person at the community-level to support recruitment, engagement, and retention. Participants who self-identify as having deteriorating cognitive functioning in their annual survey responses will be advised to seek medical referral to the affiliated ISLAND Clinic for clinical assessment, diagnosis, and treatment.

Interventions

ISLAND Newsletter

Upon registration, participants are sent an email newsletter every 3 to 4 weeks. The newsletters provide a digest of evidence-based information, project findings, information about modifiable dementia risks, and invitations to join research and community activities.

Dementia Risk Profile

Participants complete a dementia risk profile questionnaire at each timepoint. Upon completion, they are provided with a personalized report of their individual risk level (low, medium or high) for 9 behavioral and lifestyle domains, and includes advice, based on World Health Organization guidelines [6], for shifting to a lower risk level. The dementia risk profile is intended to be used by participants to monitor changes in their own dementia risk-related behaviors over time, as a source of motivation for addressing risk, or to share with their primary health provider for guidance in risk factor management.

Preventing Dementia Massive Open Online Course

The Preventing Dementia Massive Open Online Course presents contemporary evidence-based information on dementia risk and guidance on risk reduction behaviors [57]. The free 4-week course is offered twice each year. Quizzes provide participant feedback, and social engagement is supported by monitored discussion forums. In 2019, the Preventing Dementia Massive Open Online Course was ranked by Class Central as the all-time third highest among health-related Massive Open Online Courses [58]. Since its launch in 2016, the course has attracted 154,000 enrolments from 175 countries, of whom 43% have completed the course. Based on pilot evidence [59], exposure to the course is expected to increase knowledge and motivations related to modifiable dementia risks, and thus support changes in dementia risk behaviors.

ISLAND Campus

Evidence from the Tasmanian Healthy Brain Project [60,61] showed later life university education may protect against cognitive decline. Between June and September 2020, full fee-waiver scholarships were made available by the University of Tasmania to study participants to undertake a full university course of their choosing. To be eligible, participants needed to provide additional survey data (Perceived Stress Scale, New General Self-Efficacy Scale, All Aspects of Health Literacy Scale). These data will be used to measure the influence of perceived stress, self-efficacy, and health literacy on student engagement, and the combined long-term effect of university study in later life on dementia risk knowledge, attitudes, behaviors, and cognitive functioning will be examined.

We have also put in place partnerships with established government and nongovernment health promotion organizations (eg, Tasmanian Health Service, Libraries Tasmania, municipal offices within the Local Government Association of Tasmania, Quit Tasmania, The Heart Foundation, Diabetes Tasmania). These partnerships will be leveraged to provide study participants opportunities to connect with local

RenderX

community-based public health activities that target dementia risk factors.

Future Interventions

This study is a valuable opportunity to conduct substudies focusing on specific research questions. For example, cohort segments can be targeted with particular interventions, or recruited into studies of factors that influence or detect change in dementia trajectories. Participant invitations to join future studies, health promotion programs, and community-initiated events (walking groups, information sessions, social groups) will be promulgated via notices on ISLAND Home, in newsletters, and on social media. Biological samples collected from participants, such as blood, will support further investigation of links between proteins, genetic markers, neurodegenerative disease, and brain function.

Data Management and Storage

Survey, cognition, and biomarker data will be deidentified and stored on secure databases in accordance with institutional ethics and privacy policies. Blood samples will be stored indefinitely in secure freezers (at -80 °C) for future analyses.

Data is collated using the secure web-based portal. Survey, cognitive assessment, biomarker, and intervention data are linked by a unique identifier, forming a comprehensive database of participant demographics, risks, exposures, functioning, neuropathology, and potential confounders at participant level.

Planned Analysis

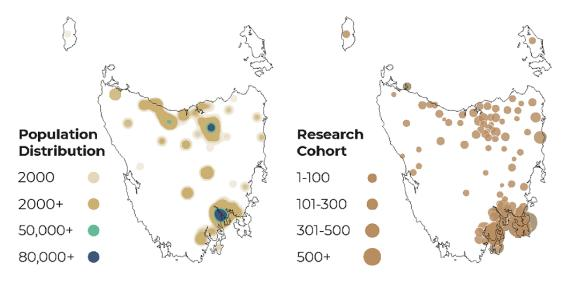
Relevant literature will be monitored to inform covariate selection and exclusion criteria. Missing data mechanisms will be assessed and accounted for using standard techniques.

Multilevel regression models will be used to estimate changes in dementia risk knowledge, attitudes and behaviors over time with respect to exposures. These models allow control of type 1 errors where data do not meet assumptions of independence. Multinomial state-space models will be used to model changes in risk behaviors over time by estimating the expected probability of transition from state i at time t-1 to state j at time t, where states i and j represent discrete risk (eg, high risk and low risk). Longitudinal profiles of cognitive assessment and biomarker trajectories will be modeled using multilevel regression models, adjusting for covariates including age, sex, years of education, and intervention exposure. Multivariate relationships between risk knowledge, attitudes, and behavior states with dementia risk reduction, cognitive assessments, biomarkers, measured exposures, other demographic data, and survey data will be explored using clustering or ordination techniques such as t-distributed stochastic neighbor embedding.

Results

Recruitment in the first 12 months (October 2019-October 2020) indicates the target baseline sample is feasible. As of October 1, 2020, a total 12,706 people had registered interest in the study, of whom 6410 provided complete data in the baseline demographic and dementia risk profile surveys. The cohort is distributed across the state's populated regions, with greater density in the capital city (south) and regional urban centers (north and northwest) (Figure 2). The characteristics of the ISLAND cohort compared with the Tasmanian population are presented in Table 2. Study participants' median age is 63 years, and there is a nearly even split between retired (3002/6410, 46.8%) and employed (2924/6410, 45.6%) participants. Nearly three-quarters (4630/6410, 72.2%) are female, and a higher proportion have university degrees (3107/6410, 50.0%) than population norms (36,337/206,421, 17.5%). There is also a higher proportion of people living in areas of socioeconomic advantage (857/6410, 13.4%) than in the general population (9495/206,421, 4.6%). Of 6410 participants, 1731 (27.0%) have completed the Preventing Dementia Massive Open Online Course. Recruitment is complete for ISLAND Campus; 1322 participants are enrolled, of whom 784 (59.3%) have commenced a new university course.

Figure 2. Geographical distribution of the Tasmanian population (N=542,000) and study participants (per 100, n=6410). The map was traced from Google Maps [62], and population [63] and participant data were overlaid using Google's JavaScript and Geocoding APIs.



Bartlett et al

 Table 2.
 Study participants (October 2019-October 2020) compared with Tasmanian residents 50 years and older. Tasmanian population data drawn from the Australian Bureau of Statistics [63].

Demographic variables	Participants (n=6410), n (%)	Tasmanian population >50 years of age (n=206,421), n (%)
Age (years)		
Mean (SD)	63.1 (7.5)	65.3 (10.6)
Median (range)	63 (50, 94)	63 (50, 105)
Age categories (%)		
50-59 years	2306 (36.0)	72,912 (35.3)
60-69 years	2724 (42.5)	67,723 (32.8)
70-79 years	1237 (19.3)	42,044 (20.4)
80+ years	143 (2.2)	23,742 (11.5)
Gender (%)		
Female	4630 (72.2)	108,014 (52.3)
Male	1771 (27.6)	98,418 (47.7)
Other	9 (0.01)	N/A ^a
Work Status (%)		
Retired	3002 (46.8)	118,221 (49.1)
Employed/Work-ready	2924 (45.6)	105,931 (41.9)
Missing	78 (0.01)	16,816 (0.07)
Education level (%)		
Postgraduate degree	1832 (28.6)	12,344 (5.9)
Bachelor's degree	1275 (21.5)	23,993 (11.6)
Diploma/trade	1929 (30.1)	62,095 (34.4)
High school	1018 (15.9)	52,192 (28.9)
Primary school	4 (0.01)	29,756 (16.5)
Missing	252 (3.9)	N/A
Regional distribution (%)		
North and northeast	1452 (22.7)	58,094 (28.2)
West and northwest	919 (14.3)	46,597 (22.6)
South and southeast	4006 (62.5)	101,456 (49.2)
Missing	27 (0.4)	0 (0)
Socioeconomic status ^b (%)		
Quintile 1	1822 (28.4)	76,788 (37.2)
Quintile 2	1380 (21.5)	53,876 (26.1)
Quintile 3	914 (14.3)	37,775 (18.3)
Quintile 4	1404 (21.9)	28,486 (13.8)
Quintile 5	857 (13.4)	9495 (4.6)
Missing	33 (0.5)	0 (0)

^aN/A: not available.

XSL•FO RenderX

^bQuintile 1 is the most relatively disadvantaged areas, and Quintile 5 is the most relatively advantaged areas.

Risk status for 10 of the established modifiable dementia risk factors [7,8] (Table 3) and the geographical distribution of participants scoring high risk for unmanaged hypertension (Figure 3) are shown. Figure 3 is presented to show how the

https://www.researchprotocols.org/2022/3/e34688

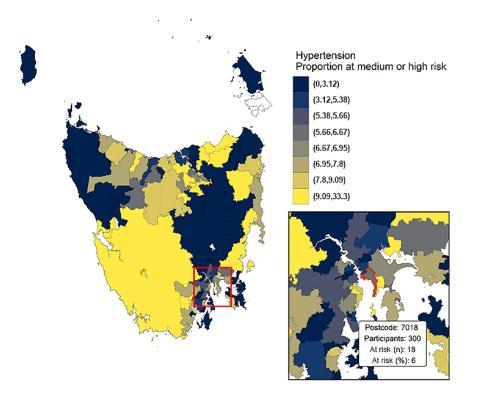
combination of dementia risk profile data and geographical location enable the identification of areas where community-based risk reduction interventions might be most warranted.

 Table 3. Risk status of participants for 10 modifiable dementia risk factors.

Risk factor and level	Participants (n=6410), n (%)
Cognitive activity	
Low	3519 (54.9)
High	2800 (43.7)
Physical activity	
Low	5429 (84.7)
High	741 (11.6)
Alcohol consumption	
Low	3207 (50.0)
Medium	1934 (30.2)
High	779 (12.1)
Blood pressure	
Low	5925 (92.4)
Medium	175 (2.7)
High	258 (4.0)
BMI	
Low	2293 (35.8)
Medium	2197 (34.3)
High	1616 (25.2)
Cholesterol level	
Low	5209 (81.3)
Medium	230 (3.6)
High	922 (14.4)
Diabetes	
Low	5270 (82.2)
Medium	113 (1.8)
High	963 (15.0)
Mediterranean diet adherence	
Low	1284 (20.0)
Medium	4646 (72.5)
High risk	435 (6.8)
Smoking	
Low	6109 (95.3)
Medium	80 (1.2)
High	205 (3.2)
Depression	
Low	5784 (91.1)
Medium	407 (6.4)
High	155 (2.4)

XSL•FO RenderX

Figure 3. Participants at high or medium risk due to unmanaged hypertension, by postcode. The map was created using ggplot2 in R [64] overlaid with 2016 postcode boundaries from the Australian Bureau of Statistics [63].



Discussion

This project presents a unique opportunity to observe, at individual and population levels, the long-term natural life-course trajectories related to dementia indicators and risk behaviors and responds to calls for public health action on dementia prevention [2]. The overall objective of the project is to extend and translate epidemiological and experimental intervention evidence regarding modifiable dementia risk factors, integrate life-course perspectives and inform policy development for public health dementia risk reduction initiatives [9,10]. By including 10,000 participants (or 5% of the target population aged 50 years or over), characterizing dementia risk at individual and aggregate levels, and tracking changes in relation to engagement with risk reduction interventions, this study will contribute valuable knowledge about the long-term effects of adjusting health behaviors in middle and later life on dementia risk [6,28]. This is a valuable opportunity to find out whether, when, and how dementia risk can be lowered through risk reduction interventions delivered in an uncontrolled population-based public health context.

We will apply and develop innovative web-based techniques for remotely assessing cognitive function and at scale. These functional data will be combined with detailed demographic data and data on established and emerging biomarker and genetic indicators, to characterize dementia risk in this population cohort. The research sample can thus be segmented for interventions and research questions (eg, ISLAND Campus) as well as broad-scale offerings (eg, Preventing Dementia Massive Open Online Course). Even with anticipated attrition that is common in longitudinal cohorts [65], the large sample size provides the opportunity to identify patterns of change in dementia risk over time, accommodating a wide range of behavioral and health-related antecedents, procedural factors, and demographic covariates.

While our target population sample is an ambitious goal, our preliminary results indicate that it is achievable. The early responder sample has a high proportion of women and people with university qualifications, and the proportions at medium or high risk of dementia due to obesity, smoking, and depression are lower than those in the Tasmanian population [54]. This means our sample is not yet reflective of Tasmanian norms. Because educational attainment is an established determinant of socioeconomic inequalities in both physical health and cognitive functioning [66], we expect people with lower levels of education and living in areas of relative socioeconomic disadvantage may have poorer health profiles and stand to benefit more from engaging with a dementia risk reduction public health program. Ideally, we aim to achieve a representative research sample, to maximize the reach of risk reduction information and opportunities and to support the future generalization of findings. The demographic profile of the current sample will guide targeted recruitment calls to increase the number of men and people with low formal education. Ongoing efforts are focused on recruitment through community-based networks in lower socioeconomic status areas, facilitated by partner organizations such as information technology access centers, neighborhood houses, municipal offices, and technical or trade-dominant workplaces. We anticipate that this targeted and supported recruitment strategy will increase the representation of people who may not otherwise join a web-based research program and whose data will

contribute to more population-equivalent distributions across the risk domains (eg, smoking, BMI, diet). A related study [67] is examining the drivers of reach and resonance of risk reduction messages at community and population level and will inform the ongoing development and dissemination of actionable information about dementia risk reduction. Cultural and linguistic diversity was not included in the initial baseline data but is increasingly recognized as an important determinant of health and health behaviors. These data are being collected from the sample in follow-up surveys.

Because we use a participant-centered design that is informed by behavior change theory and public health research methods, participants are not required to join predetermined research interventions, they are invited to choose from a range of opportunities. The choices that participants make are based on their own knowledge, beliefs, attitudes, and circumstances. In the absence of existing measures that can be used to model the role of knowledge in behavior changes, data from this project will support the validation of new research instruments that assess dementia risk reduction knowledge (Knowledge of Dementia Risk Reduction instrument) and dementia risk behaviors. The constructs measured by these instruments, along with dementia risk reduction motivations and attitudes [40], health literacy [43], and self-efficacy [42], are central to understanding behavior change in relation to dementia risk. Initial development of these instruments was conducted using data samples separate from ISLAND data. The TAS Test motor-cognitive screening test is currently being validated with drawn from within the ISLAND sample. It is our hope that these 3 new tools will strengthen research into dementia risk reduction within and beyond the ISLAND Project. Using multisource data from the Cambridge Neuropsychological Test Automated Battery, Talk2Me, and TAS Test cognitive assessments in conjunction with blood-based biomarkers and self-report surveys will enable triangulation of objective and self-report data. This

will add weight to the validity of ISLAND findings, and providing valuable insights into the potential for altering pathological dementia trajectories through behavioral intervention.

The web-based portal is intended to support the project's reach across Tasmania's distributed population. The framework is scalable and can be replicated for deployment in other populations, and thus offers multiple opportunities for research collaborations in the field of dementia risk reduction. Independent of their contribution to dementia, many of the modifiable dementia risk factors-particularly obesity, smoking, hypertension, depression, isolation, and diabetes-often co-occur and are directly associated with poor quality of life and mortality [68]. Collaboration at the community level with established health promotion organizations provides a sustainable and cost-effective way for participants to be alerted to risk reduction activities occurring in their area. Linking participants' geographical location with risk profile information (Figure 3) provides the opportunity to identify areas with a high proportion of risk behaviors. This enables a data-driven rationale for partner organizations (eg, Diabetes Tasmania, Quit Tasmania) to direct community-based interventions into these areas. Thus, our approach has the potential to incidentally address other chronic health conditions and could feasibly lead to considerable public health benefits. Indeed, during the initial COVID-19 lockdown period in Tasmania, in contrast to global public narratives, ISLAND participants did not report detrimental changes in their mental or physical health [69]. The design of this study may prove to be a model that is particularly valuable for low- to middle-income countries where both dementia risk and multimorbidity are high. Ultimately, it is our intention that this project will advance what is known about behavioral and lifestyle dementia risk reduction and contribute to global public health research and practice focused on preventing dementia.

Acknowledgments

This work was supported by the Australian Government's Medical Research Future Fund, the National Health and Medical Research Council (2004051), the J.O. and J.R. Wicking Trust (Equity Trustees), the University of Tasmania, St. Luke's Health, and the Masonic Centenary Medical Research Foundation. The funding bodies have no direct role in the study design, data collection, analysis, and interpretation or manuscript preparation. The authors are grateful for contributions made by Helen Douglas, Dr Adam Kane, and Justine Keay (the Island Study Linking Aging and Neurodegenerative Disease [ISLAND] Project team); Timothy Saunder, Alex Kitsos, Chris Parker, and Joshua Eastgate (technical and data management); and Oliver Freeman and Jay Borchard (graphics). We are indebted to all the participants of the ISLAND Project, who make this work possible.

Authors' Contributions

KD, MF, SK, CE, JA, AK, AB, and JCV conceived and designed the study and secured the initial ethics approval. LB directed the design of the Island Study Linking Aging and Neurodegenerative Disease Home portal, oversaw data collection, prepared the initial manuscript, and coordinated coauthor contributions. AB and LB conducted analyses and directed the development of figures. All authors contributed to the development and refinement of the manuscript.

Conflicts of Interest

None declared.

RenderX

Multimedia Appendix 1

Checklist for Reporting Results of Internet E-Surveys.

References

- 1. 2021 Dementia statistics. Alzheimer's Disease International. URL: <u>https://www.alzint.org/about/dementia-facts-figures/</u> <u>dementia-statistics/</u> [accessed 2022-03-08]
- Chong TW, Macpherson H, Schaumberg MA, Brown BM, Naismith SL, Steiner GZ. Dementia prevention: the time to act is now. Med J Aust 2021 Mar 14;214(7):302. [doi: <u>10.5694/mja2.50972</u>] [Medline: <u>33715184</u>]
- 3. Ashby-Mitchell K, Burns R, Shaw J, Anstey KJ. Proportion of dementia in Australia explained by common modifiable risk factors. Alzheimers Res Ther 2017 Feb 17;9(1):11 [FREE Full text] [doi: 10.1186/s13195-017-0238-x] [Medline: 28212674]
- 4. Frankish H, Horton R. Prevention and management of dementia: a priority for public health. Lancet 2017 Dec 16;390(10113):2614-2615. [doi: 10.1016/S0140-6736(17)31756-7] [Medline: 28735854]
- 5. Brayne CE, Barnes LE, Breteler MMB, Brooks RL, Dufouil C, Fox C, et al. Dementia research fit for the planet: reflections on population studies of dementia for researchers and policy makers alike. Neuroepidemiology 2020;54(2):157-170 [FREE Full text] [doi: 10.1159/000505626] [Medline: 32018263]
- 6. Risk reduction of cognitive decline and dementia: WHO guidelines. World Health Organization. 2019 Apr 20. URL: <u>https://www.who.int/mental_health/neurology/dementia/guidelines_risk_reduction/en/</u> [accessed 2021-04-30]
- Livingston G, Sommerlad A, Orgeta V, Costafreda SG, Huntley J, Ames D, et al. Dementia prevention, intervention, and care. Lancet 2017 Dec 16;390(10113):2673-2734. [doi: 10.1016/S0140-6736(17)31363-6] [Medline: 28735855]
- 8. Yu J, Xu W, Tan C, Andrieu S, Suckling J, Evangelou E, et al. Evidence-based prevention of Alzheimer's disease: systematic review and meta-analysis of 243 observational prospective studies and 153 randomised controlled trials. J Neurol Neurosurg Psychiatry 2020 Nov;91(11):1201-1209 [FREE Full text] [doi: 10.1136/jnnp-2019-321913] [Medline: 32690803]
- 9. Frisoni GB, Molinuevo JL, Altomare D, Carrera E, Barkhof F, Berkhof J, et al. Precision prevention of Alzheimer's and other dementias: anticipating future needs in the control of risk factors and implementation of disease-modifying therapies. Alzheimers Dement 2020 Oct;16(10):1457-1468. [doi: 10.1002/alz.12132] [Medline: 32815289]
- Anstey KJ, Peters R, Zheng L, Barnes DE, Brayne C, Brodaty H, et al. Future directions for dementia risk reduction and prevention research: an international research network on dementia prevention consensus. J Alzheimers Dis 2020;78(1):3-12 [FREE Full text] [doi: 10.3233/JAD-200674] [Medline: 32925063]
- Kivipelto M, Mangialasche F, Snyder HM, Allegri R, Andrieu S, Arai H, et al. World-wide FINGERS network: a global approach to risk reduction and prevention of dementia. Alzheimers Dement 2020 Jul;16(7):1078-1094. [doi: 10.1002/alz.12123] [Medline: 32627328]
- 12. MINDSpeed food and brain training RCT. ClinicalTrials.gov. URL: <u>http://clinicaltrials.gov/ct2/show/NCT03419052</u> [accessed 2020-03-02]
- 13. Early intervention in cognitive aging. ClinicalTrials.gov. URL: <u>http://clinicaltrials.gov/ct2/show/NCT02751866</u> [accessed 2020-03-02]
- 14. Investigating gains in neurocognition in an intervention trial of exercise. ClinicalTrials.gov. URL: <u>http://clinicaltrials.gov/</u> <u>ct2/show/NCT02875301</u> [accessed 2020-03-02]
- 15. Exercise and intensive vascular risk reduction in preventing dementia. ClinicalTrials.gov. URL: <u>http://clinicaltrials.gov/</u> <u>ct2/show/NCT02913664</u> [accessed 2020-03-02]
- 16. Effects of an 8-weeks mindfulness-based intervention in individuals with subjective cognitive decline. ClinicalTrials.gov. URL: <u>http://clinicaltrials.gov/ct2/show/NCT03005652</u> [accessed 2020-03-02]
- 17. Application of the modified story memory technique to aging. ClinicalTrials.gov. URL: <u>http://clinicaltrials.gov/ct2/show/</u> NCT03370224 [accessed 2020-03-02]
- Summers MJ, Saunders NL, Valenzuela MJ, Summers JJ, Ritchie K, Robinson A, et al. The Tasmanian healthy brain project (THBP): a prospective longitudinal examination of the effect of university-level education in older adults in preventing age-related cognitive decline and reducing the risk of dementia. Int Psychogeriatr 2013 Jul;25(7):1145-1155. [doi: 10.1017/S1041610213000380] [Medline: 23522602]
- Kim S, McMaster M, Torres S, Cox KL, Lautenschlager N, Rebok GW, et al. Protocol for a pragmatic randomised controlled trial of body brain life-general practice and a lifestyle modification programme to decrease dementia risk exposure in a primary care setting. BMJ Open 2018 Mar 17;8(3):e019329 [FREE Full text] [doi: 10.1136/bmjopen-2017-019329] [Medline: 29550779]
- 20. Serrano-Pozo A, Frosch MP, Masliah E, Hyman BT. Neuropathological alterations in Alzheimer disease. Cold Spring Harb Perspect Med 2011 Sep;1(1):a006189 [FREE Full text] [doi: 10.1101/cshperspect.a006189] [Medline: 22229116]
- 21. Dubois B, Hampel H, Feldman HH, Scheltens P, Aisen P, Andrieu S, Proceedings of the Meeting of the International Working Group (IWG) and the American Alzheimer's Association on "The Preclinical State of AD"; July 23, 2015; Washington DC, USA. Preclinical Alzheimer's disease: definition, natural history, and diagnostic criteria. Alzheimers Dement 2016 Mar;12(3):292-323 [FREE Full text] [doi: 10.1016/j.jalz.2016.02.002] [Medline: 27012484]
- 22. Jack CR, Knopman DS, Jagust WJ, Petersen RC, Weiner MW, Aisen PS, et al. Tracking pathophysiological processes in Alzheimer's disease: an updated hypothetical model of dynamic biomarkers. Lancet Neurol 2013 Feb;12(2):207-216 [FREE Full text] [doi: 10.1016/S1474-4422(12)70291-0] [Medline: 23332364]

- Komeili M, Pou-Prom C, Liaqat D, Fraser KC, Yancheva M, Rudzicz F. Talk2Me: automated linguistic data collection for personal assessment. PLoS One 2019;14(3):e0212342 [FREE Full text] [doi: <u>10.1371/journal.pone.0212342</u>] [Medline: <u>30917120</u>]
- 24. Buchman AS, Bennett DA. Loss of motor function in preclinical Alzheimer's disease. Expert Rev Neurother 2011 May;11(5):665-676 [FREE Full text] [doi: 10.1586/ern.11.57] [Medline: 21539487]
- Albers MW, Gilmore GC, Kaye J, Murphy C, Wingfield A, Bennett DA, et al. At the interface of sensory and motor dysfunctions and Alzheimer's disease. Alzheimers Dement 2015 Jan;11(1):70-98 [FREE Full text] [doi: 10.1016/j.jalz.2014.04.514] [Medline: 25022540]
- Mollica MA, Tort-Merino A, Navarra J, Fernández-Prieto I, Valech N, Olives J, et al. Early detection of subtle motor dysfunction in cognitively normal subjects with amyloid-β positivity. Cortex 2019 Dec;121:117-124. [doi: <u>10.1016/j.cortex.2019.07.021</u>] [Medline: <u>31561128</u>]
- 27. Cadar D. A life course approach to dementia prevention. J Aging Geriatr Med 2017;1(2):1-6 [FREE Full text]
- Prince M, Wimo A, Guerchet M, Ali G, Wu Y, Prina M. World Alzheimer report 2019: The global impact of dementia. an analysis of prevalence, incidence, cost and trends. Alzheimer's Disease International. 2015. URL: <u>https://www.alzint.org/</u> <u>u/WorldAlzheimerReport2015.pdf</u> [accessed 2019-10-01]
- 29. Damschroder LJ, Aron DC, Keith RE, Kirsh SR, Alexander JA, Lowery JC. Fostering implementation of health services research findings into practice: a consolidated framework for advancing implementation science. Implement Sci 2009;4:50 [FREE Full text] [doi: 10.1186/1748-5908-4-50] [Medline: 19664226]
- Grimshaw JM, Eccles MP, Lavis JN, Hill SJ, Squires JE. Knowledge translation of research findings. Implement Sci 2012;7:50 [FREE Full text] [doi: 10.1186/1748-5908-7-50] [Medline: 22651257]
- Smith BJ, Ali S, Quach H. Public knowledge and beliefs about dementia risk reduction: a national survey of Australians. BMC Public Health 2014 Jun 28;14:661 [FREE Full text] [doi: 10.1186/1471-2458-14-661] [Medline: 24972448]
- 32. Kim S, Sargent-Cox KA, Anstey KJ. A qualitative study of older and middle-aged adults' perception and attitudes towards dementia and dementia risk reduction. J Adv Nurs 2015 Jul;71(7):1694-1703. [doi: 10.1111/jan.12641] [Medline: 25702823]
- Choi I, La Monica H, Naismith S, Rahmanovic A, Mowszowski L, Glozier N. Communicating personal risk profiles of Alzheimer's disease to older adults: a pilot trial. J Prev Alzheimers Dis 2022;9(1):144-150. [doi: <u>10.14283/jpad.2021.34</u>] [Medline: <u>35098985</u>]
- 34. Michie S, Carey RN, Johnston M, Rothman AJ, de Bruin M, Kelly MP, et al. From theory-inspired to theory-based interventions: a protocol for developing and testing a methodology for linking behaviour change techniques to theoretical mechanisms of action. Ann Behav Med 2016 Jul 11;52:501-512. [doi: 10.1007/s12160-016-9816-6] [Medline: 27401001]
- 35. Curran E, Chong TWH, Godbee K, Abraham C, Lautenschlager NT, Palmer VJ. General population perspectives of dementia risk reduction and the implications for intervention: a systematic review and thematic synthesis of qualitative evidence. PLoS One 2021;16(9):e0257540 [FREE Full text] [doi: 10.1371/journal.pone.0257540] [Medline: 34534250]
- 36. Michie S. Designing and implementing behaviour change interventions to improve population health. J Health Serv Res Policy 2008 Oct;13(3):64-69. [doi: 10.1258/jhsrp.2008.008014] [Medline: 18806194]
- 37. Paterson M, Lagosky S, Mason R. Health promotion and knowledge translation: two roads to the same destination? Glob Health Promot 2018 Sep;25(3):65-69. [doi: 10.1177/1757975916665340] [Medline: 30246629]
- 38. National statement on ethical conduct in human research. National Health and Medical Research Council. URL: <u>http://www.nhmrc.gov.au/guidelines/publications/e72</u> [accessed 2022-02-14]
- Eysenbach G. Improving the quality of web surveys: the checklist for reporting results of internet e-surveys (CHERRIES). J Med Internet Res 2004 Sep 29;6(3):e34 [FREE Full text] [doi: 10.2196/jmir.6.3.e34] [Medline: 15471760]
- 40. Kim S, Sargent-Cox K, Cherbuin N, Anstey KJ. Development of the motivation to change lifestyle and health behaviours for dementia risk reduction scale. Dement Geriatr Cogn Dis Extra 2014 May;4(2):172-183 [FREE Full text] [doi: 10.1159/000362228] [Medline: 25028583]
- 41. Glanz K, Rimer B, Viswanath K, editors. Health Behavior: Theory, Research and Practice. 5th ed. San Francisco, USA: Josey-Blass; 2015:41-279.
- 42. Chen G, Gully SM, Eden D. Validation of a new general self-efficacy scale. Organ Res Methods 2016 Jun 29;4(1):62-83. [doi: 10.1177/109442810141004]
- Chinn D, McCarthy C. All aspects of health literacy scale (AAHLS): developing a tool to measure functional, communicative and critical health literacy in primary healthcare settings. Patient Educ Couns 2013 Feb;90(2):247-253. [doi: 10.1016/j.pec.2012.10.019] [Medline: 23206659]
- 44. Cohen S, Kamarck T, Mermelstein R. A global measure of perceived stress. J Health Soc Behav 1983 Dec;24(4):385-396. [Medline: <u>6668417</u>]
- 45. Robbins TW, James M, Owen AM, Sahakian BJ, McInnes L, Rabbitt P. Cambridge neuropsychological test automated battery (CANTAB): a factor analytic study of a large sample of normal elderly volunteers. Dementia 1994;5(5):266-281. [Medline: 7951684]
- 46. Backx R, Skirrow C, Dente P, Barnett JH, Cormack FK. Comparing web-based and lab-based cognitive assessment using the Cambridge neuropsychological test automated battery: a within-subjects counterbalanced study. J Med Internet Res 2020 Aug 04;22(8):e16792 [FREE Full text] [doi: 10.2196/16792] [Medline: 32749999]

RenderX

- 47. Alty J, Bai Q, George RJS, Bindoff A, Li R, Lawler K, et al. TasTest: Moving towards a digital screening test for pre clinical Alzheimer's disease. Alzheimer's & Dementia 2021 Dec 31;17(S5):e058732. [doi: 10.1002/alz.058732]
- 48. Zigmond AS, Snaith RP. The hospital anxiety and depression scale. Acta Psychiatr Scand 1983 Jun;67(6):361-370. [Medline: <u>6880820</u>]
- 49. Lubben JE. Assessing social networks among elderly populations. Fam Community Health 1988;11(3):42-52. [doi: 10.1097/00003727-198811000-00008]
- 50. Hawthorne G, Richardson J, Osborne R. The assessment of quality of life (AQoL) instrument: a psychometric measure of health-related quality of life. Qual Life Res 1999;8(3):209-224. [doi: <u>10.1023/a:1008815005736</u>]
- Kemper S, Marquis J, Thompson M. Longitudinal change in language production: effects of aging and dementia on grammatical complexity and propositional content. Psychol Aging 2001 Dec;16(4):600-614. [doi: 10.1037//0882-7974.16.4.600] [Medline: 11766915]
- 52. Swainson R, Hodges JR, Galton CJ, Semple J, Michael A, Dunn BD, et al. Early detection and differential diagnosis of Alzheimer's disease and depression with neuropsychological tasks. Dement Geriatr Cogn Disord 2001;12(4):265-280. [doi: 10.1159/000051269] [Medline: 11351138]
- Anstey KJ, Cherbuin N, Herath PM, Qiu C, Kuller LH, Lopez OL, et al. A self-report risk index to predict occurrence of dementia in three independent cohorts of older adults: the ANU-ADRI. PLoS One 2014;9(1):e86141 [FREE Full text] [doi: 10.1371/journal.pone.0086141] [Medline: 24465922]
- 54. National health survey report no. 4364.0.55.001. Australian Bureau of Statistics. 2017. URL: <u>https://www.abs.gov.au/statistics/health/health-conditions-and-risks/national-health-survey-state-and-territory-findings/latest-release</u> [accessed 2019-10-30]
- 55. Eslake S. Education, productivity and economic performance: Tasmania, then, now and tomorrow. 2017 Presented at: 29th John West Memorial Lecture; March 16, 2016; Launceston, Australia URL: <u>http://launcestonhistory.org.au/wp-content/uploads/2017/03/Saul-Eslake-2017.pdf</u>
- 56. Wicking Dementia Research and Education Centre. The ISLAND project. University of Tasmania. URL: <u>https://island.</u> <u>mooc.utas.edu.au/</u> [accessed 2022-02-08]
- 57. Wicking Dementia Research and Education Centre. Preventing dementia massive open online course. University of Tasmania. URL: <u>https://www.utas.edu.au/wicking/preventing-dementia</u> [accessed 2022-02-08]
- 58. Shah D. Class Central. The top 100 courses of all time. 2019. URL: <u>https://www.classcentral.com/report/top-moocs-2019-edition</u> [accessed 2021-03-24]
- 59. Farrow M, Doherty K, McInerney F, Klekociuk SZ, Bindoff A, Vickers JC. Improving knowledge and practice through massive open online dementia education: the understanding dementia and preventing dementia MOOCs. 2018 Jul Presented at: Alzheimer's Association International Conference; July 22-26, 2018; Chicago, Illinois. [doi: 10.1016/j.jalz.2018.06.2368]
- 60. Thow ME, Summers MJ, Saunders NL, Summers JJ, Ritchie K, Vickers JC. Further education improves cognitive reserve and triggers improvement in selective cognitive functions in older adults: the Tasmanian healthy brain project. Alzheimers Dement (Amst) 2018;10:22-30 [FREE Full text] [doi: 10.1016/j.dadm.2017.08.004] [Medline: 29034310]
- 61. Bindoff AD, Summers MJ, Hill E, Alty J, Vickers JC. Studying at university in later life slows cognitive decline: a long-term prospective study. Alzheimers Dement (N Y) 2021;7(1):e12207 [FREE Full text] [doi: 10.1002/trc2.12207] [Medline: 34522765]
- 62. Google Maps. 2022. URL: <u>https://www.google.com/maps/place/Tasmania</u> [accessed 2022-01-05]
- 63. Census data. Australian Bureau of Statistics. 2016. URL: <u>http://stat.data.abs.gov.au/Index.aspx</u> [accessed 2019-11-24]
- 64. Wickham H. ggplot2: Elegant Graphics for Data Analysis. New York: Springer-Verlag; 2016.
- 65. Ioannidis JPA. Evolution and translation of research findings: from bench to where? PLoS Clin Trials 2006 Nov 17;1(7):e36 [FREE Full text] [doi: 10.1371/journal.pctr.0010036] [Medline: 17111044]
- 66. Stefler D, Prina M, Wu Y, Sánchez-Niubò A, Lu W, Haro JM, et al. Socioeconomic inequalities in physical and cognitive functioning: cross-sectional evidence from 37 cohorts across 28 countries in the ATHLOS project. J Epidemiol Community Health 2021 Oct;75(10):980-986 [FREE Full text] [doi: 10.1136/jech-2020-214714] [Medline: 33649052]
- 67. Fair H, Eccleston C, Doherty K, Klekociuk SZ, Farrow M. The diffusion of dementia risk education. 2020 Dec 07 Presented at: Alzheimer's Association International Conference; July 31-Aug 4, 2020; San Diego, California. [doi: <u>10.1002/alz.046618</u>]
- 68. Prados-Torres A, Calderón-Larrañaga A, Hancco-Saavedra J, Poblador-Plou B, van den Akker M. Multimorbidity patterns: a systematic review. J Clin Epidemiol 2014 Mar;67(3):254-266. [doi: <u>10.1016/j.jclinepi.2013.09.021</u>] [Medline: <u>24472295</u>]
- 69. Bartlett L, Brady JJR, Farrow M, Kim S, Bindoff A, Fair H, et al. Change in modifiable dementia risk factors during COVID-19 lockdown: the experience of over 50s in Tasmania, Australia. Alzheimers Dement (N Y) 2021;7(1):e12169 [FREE Full text] [doi: 10.1002/trc2.12169] [Medline: 34027023]

Abbreviations

ISLAND: Island Study Linking Aging and Neurodegenerative Disease



Edited by G Eysenbach; submitted 04.11.21; peer-reviewed by T Chong, R Rastmanesh; comments to author 16.12.21; revised version received 22.12.21; accepted 23.12.21; published 01.03.22 <u>Please cite as:</u> Bartlett L, Doherty K, Farrow M, Kim S, Hill E, King A, Alty J, Eccleston C, Kitsos A, Bindoff A, Vickers JC Island Study Linking Aging and Neurodegenerative Disease (ISLAND) Targeting Dementia Risk Reduction: Protocol for a Prospective Web-Based Cohort Study JMIR Res Protoc 2022;11(3):e34688 URL: https://www.researchprotocols.org/2022/3/e34688 doi: 10.2196/34688 PMID:

©Larissa Bartlett, Kathleen Doherty, Maree Farrow, Sarang Kim, Edward Hill, Anna King, Jane Alty, Claire Eccleston, Alex Kitsos, Aidan Bindoff, James C Vickers. Originally published in JMIR Research Protocols (https://www.researchprotocols.org), 01.03.2022. This is an open-access article distributed under the terms of the Creative Commons Attribution License (https://creativecommons.org/licenses/by/4.0/), which permits unrestricted use, distribution, and reproduction in any medium, provided the original work, first published in JMIR Research Protocols, is properly cited. The complete bibliographic information, a link to the original publication on https://www.researchprotocols.org, as well as this copyright and license information must be included.